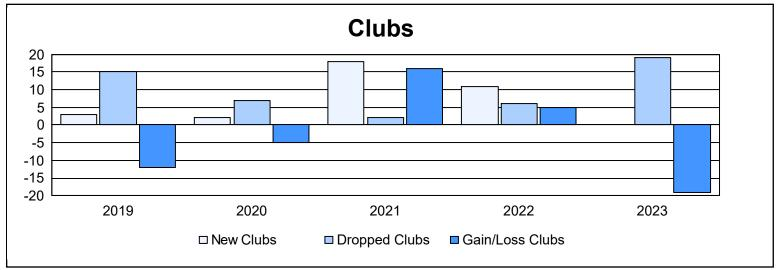
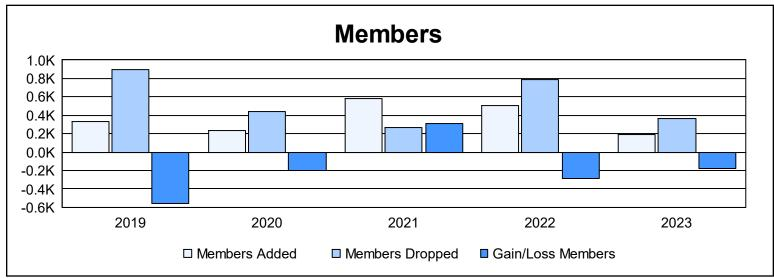
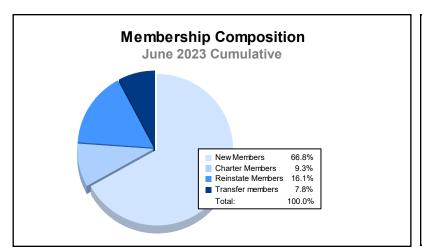
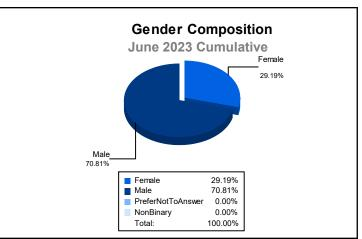
District 305 S As of June 2023 Cumulative

Year	New Clubs	Dropped Clubs	Gain/ Loss Clubs	New Members	Charter Members	Reinstate Members	Transfer Members	Total Member Added	Total Members Dropped	Gain/ Loss Members
2018-2019	3	15	-12	120	93	116	4	333	891	-558
2019-2020	2	7	-5	106	75	41	14	236	436	-200
2020-2021	18	2	16	171	379	13	15	578	272	306
2021-2022	11	6	5	155	286	8	54	503	785	-282
2022-2023	0	19	-19	129	18	31	15	193	368	-175
Average	7	10	-3	136	170	42	20	369	550	-182









MBR0065 Page 2 of 2 5/10/2024 0:28:20PM